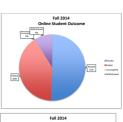
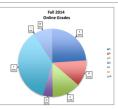



Fall 2014																	
							Crownpoint										
Course	ACG 114 1	CUL 103 1	CUL 207 1	GIT 105 1	HST 210 1	HST 211 1	MTH 115 2	MTH 120 2	MTH 121 4	NAV 211 TYG	PHY 101 1	PSY 105 2					
Instructor	Tilda Wood	Brain Tatsukawa	Robert Witt	Ramsey Sewiney	Mike Swick	Mick Swick	Chest Henry	Carazon Barsona	Carazon Barsona	Lupita Chicag	Ramsey Sewineya	Carlos Baki	Online Courses Data				
Number of Students	10	31	23	14	24	21	30	25	25	. 7	30	19	259 Number of Students	Fall 2014 Online Studen	nt Outcome		
Number Passed	8	15	11	7	14	9	9	16	16	6	9	11	131 Number Passed	Passed	50.58%		
Number Failed	0	16	12	6	10	10	17	4	4	1	19	6	105 Number Failed	Failed	40.54%		
Number of Incomplete	0	0	0	0	0	0	0	0	0	0	0	0	0 Number of Incomplete	Incomplete	0.00%		
Number of Withdrawal	2	0	0	1	0	2	4	5	5	0	2	2	23 Number of Withdrawal	Withdrawal	8.88%		
Grades													Grades	Fall 2014 Online G	irades		
A	7	14	11	6	7	5	1	2	2	2	2	3	62 A	A	23.94%		
8	0	0	0	1	4	3	1	8	8	1	3	3	32 B	8	12.36%		
c	1	1	0	0	3	1	5	6	6	3	4	5	35 C	c	13.51%		
D	0	0	0	0	0	2	2	1	1	1	3	2	12 D	D	4.63%		
F	0	16	12	6	10	8	17	3	3	0	16	4	95 F	F	36.68%		
1	0	0	0	0	0	0	0	0	0	0	0	0	0.1	1	0.00%		
w	2	0	0	1	0	2	4	5	5	0	2	2	23 W	w	8.88%		
	10	31	23	14	24	21	30	25	25	7	30	19	259		100.00%		
											-						
Percentage Passed	80%	48%	48%	50%	58%	42%	30%	64%	64%	SEN	30%	58%	55% Average of Per				
Percentage Falled	0%	52%	52%	43%	42%	48%	57%	16%	10%	14%	63%	32%	36% Average of Per	centage Failed			
Percentage Withdrew	20%	0%	0%	7%	0%	10%	13%	20%	20%	0%	7%	11%	5% Average of Per	9% Average of Percentage Withdrew			
Total	100%	100%	100%	100%	100%	100%	100%	100%	100%	100%	100%	100%	100%				



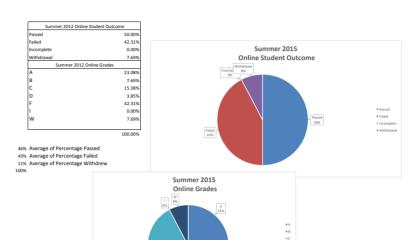



pring 2012															
											I		•		
ourse	CUL 103 1	CUL 105 1	CUL 207 1	ENG 160 1	GIT 105 1	HST 210 1	HST 211 1	MTH 115 4	MTH 120 4	MTH 121 4	PHY 101 1	PSY 105 2			
					Ramesey										
							Michael Swick			Carazon Barsona	Ramesey Sewinevawo	Carlos Baki	Online Courses Data		
umber of Students	12		24	19			20	22	14			18	218 Number of Students	Spring 2015 Online Student Out	
mber Passed	- 6	13	13	12		16	12	- 6	5	11	. 3	5	108 Number Passed		19.54%
mber failed	- 6	10	10	3	11	3	2	11		3	5	- 6	78 Number Failed		15.78%
mber of Incomplete					0	0			0				0 Number of Incomplete		0.00%
mber of Withdrawal		1 1	1	- 4	1		- 6		1	1 1		7	32 Number of Withdrawal		4.68%
ides		i				1 .							Grades	Spring 2015 Online Grades	
Α.	6	12	12	10	0	9	5	2	1	3		2	60 A		7.52%
Б	0		0	1	1	4	5	1	2	e	1	1	22 B		10.09%
c	0	1	1	0	3	3	2	2	1	3	1	0	17 C		7.80%
D	0		0	1	2	0	0	1	1	1	1	2	9 D		4.13%
,	6	10	10	3	11	3	2	11	8	3	5	6	78 F		15.78%
1	0	0	0	0	0	0	0	0	0		0	0	0 1		0.00%
w	0	1	1	4	1	5	6	5	1	3	0	7	32 W	W 1	14.68%
	12	24	24	19	18	24		22		15		18			20,00%
	12	24	24	19	18	24	20	22	24	13		18		100	0.00%
entage Passed	50%	SAN	SAN	63%	33%	67%	60%	27%	30%	729	38%	28%	49% Average of Percentage Passed		
centage Failed	SON	42%	42%	16%	61%	13%	10%	50%	57%	20%	63%	33%	38% Average of Percentage Failed		
centage Withdrew	ON	4%	4%	21%					7%	79			13% Average of Percentage Withdrey	,	
Total	200%	100%	100%	100%	200%	100%	200%	100%	100%	100N	100%	300%	100%		




Summer 2012

	Crown	point		
Course	HST 210 6A	NAV 211 6		
Instructor	Gregory Redhous	Lupita Chicag	Online Cou	rses Data
Number of Students	17	9	26	Number of Student
Number Passed	10	3	13	Number Passed
Number Failed	7	4	11	Number Failed
Number of Incomplete	0	0	0	Number of Incompl
Number of Withdrawal	0	2	2	Number of Withdra
Grades				Grades
A	5	1	6	A
В	2	0	2	В
С	2	2	4	С
D	1	0	1	D
F	7	4	11	F
1	0	0	0	I .
W	0	2	2	W
	17	9		
Percentage Passed	59%	33%		
Percentage Failed	41%	44%		
Percentage Withdrew	0%	22%		
Total	100%	100%		





Attendance Gradec Withdrew Courset Needed Sought after courses

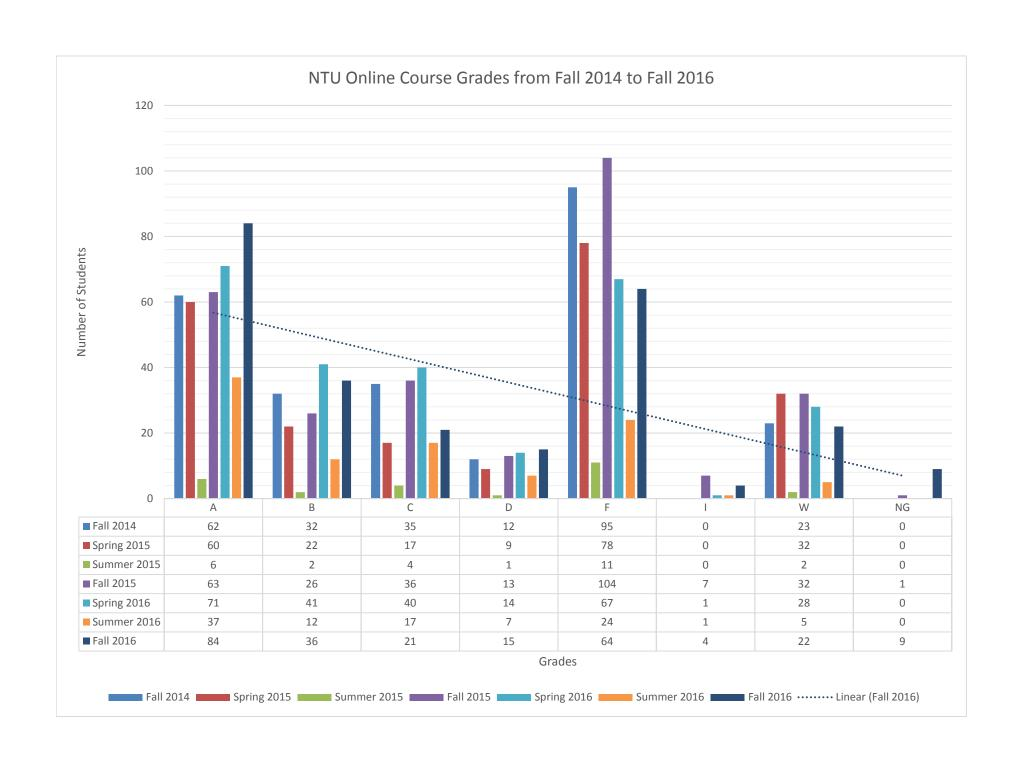




Fall 2016																								
	Crownpoint																						⊒	Fall 2006 Student Outcomes
	HUM 170-2	HST 210-1	HST 210-2	HST 211-1	HST 220-1	Psy 105-2	chology	MTH 115-5	MTH 120-4	MTH 121-4	CUL 103-1	CUL 105-1	CUL 207-1 DF		DNV 195-1	QT 105-1	NAV 211-2		LAW 223-6	LKW 101-6				Student Duttomes
Course		M Swite			MST 220-1 Mike Swink		MTH 113-3		MTH 120-4		CUL 103-1 D Wilma	CUL 105-1			DNV 195-1 S CNW NBy	QT 105-1 Severiment								45
Instructor Number of Students	E. Roastingez	M. Swick	M. Swick	Mike Swick	Mike Swick	Carlos Raki	R. Nacorda	C. Henry	C. Pasz Pasz	S. Han	R.Witte	R. Witte	J. Chaga E. 1	Vortham	S. Chischilly	Severineray	et L Chicae	V. Hale	S. Esphanod	S. Espharodi	G. Redhouse	G. Rechouse	Online Courses Data 255 Number of Students	negán X
Number Passed		12 1			9	10			2		4	- 3	- 4	- 6	3	-			2	12	-		0 156 Number Passed Passed 61.180	
Number Failed		6 1	0 0		0 .				5		10	9	- 7	0		_					-		6 Number Failed Failed 25.30%	
Number of Incomple		0 1	0 0		0	0			0 1		0	0	ő	0	0		2 0		1				0 4 Number of Incomplete Incomplete 137%	
Alcombus of Wildelman		10 1	0 0						1 .	0	2	3		5	0					- 1			0 21 Number of Withdrawal wendows 12 ten	Faces 200
Grades																							Grades	
A		8 1	1 1		12		1 :		0	2 2	- 4	5	- 4	1	2		1		6				SM A A 12.60N	Person
8		2 .	4 1		5	2			1	2	0	0	0	2	0				1	- 4			36 B B 1612N	
c		1 :	3 1		1	1 2			1	2	0	0		0	0	- 2	2 4	4	0	2			21 C C 830N	
		1 :	1 1		2				0 1	2	0	0		2	0				0				15 D D 1889	
F		6 1	0 0		0				s ,	. 2	10	9	7	0	0		d :	Jan .	0		30	G ^O	64 F F 25.20N	-hand -fidel -boospins -billstonel
		0 1												0									4.1	
w													1 31	- 7			1 7						22 W W 8470	
NG NG					0						1	,			0					1			22 W W SAIN 9 NG NG 1330	
Total		-					,						, ·				1	-	1 "					Fall 2016 Online Course Grades
Total		28 1	9 4	1	19	18	1 :		8 1	11	16	17	11	11	2	20	5 23		9	13			300.00N	KIN DIN
Percentage Passed		GEN 1000	N 2009	200	PS 100	200	377	21	N 97	82%	210	299	100	222	2079	270				92%			emi. Average of Percentage Passed	
Percentage Parled		21N OF					301					309	955	ON	95	10			975	25			zm. Average of Percentage Failed	NAN
Percentiage Withdrew		MN O			n e	000	301	18			18%	18%	25	CIN	95		271		10%	- 25			37s. Average of Percentage Withdrew	2.05
																								XXX
																								}***
																								Law Mark
																								2 11.00
																							Extracted data from tensalar on 21/21/28	100
																								10K 10K
																								100
																								100
																								100
																								Guden
																								A 4 4 4 4 4 4 4 4 4 4 4 4 4 4 4 4 4 4 4

February								
Felled								
Withdrawel	Failed	40.54%	35.78%	42.31%	36.88%	25.57%	23.30%	25.10%
A 23.94% 27.52% 23.06% 22.34% 27.10% 35.52% 32.94% 27.10% 15.05% 34.24% 27.10% 15.05% 34.24% 27.10% 15.05% 34.24% 27.10% 15.05% 34.24% 27.10% 15.05% 34.24% 27.10% 15.05% 34.24% 27.10% 15.05% 34.24% 27.10%	Incomplete	0.00%	0.00%	0.00%	2.48%	0.38%	0.97%	1.57%
13 13 10 10 10 10 10 10	Withdrawal	8.88%	14.68%	7.69%	11.70%	10.69%	4.85%	12.16%
12-368 10-096 7-696 9-226 15-656 15-656 14-126							1 1	
	A	23.94%	27.52%	23.08%	22.34%	27.10%	35.92%	32.94%
	В	12.36%	10.09%	7.69%	9.22%	15.65%	11.65%	14.12%
D	С	13.51%	7.80%	15.38%	12.77%	15.27%	16.50%	8.24%
	D	4,63%	4.13%				6.80%	5.88%
0.00% 0.00% 0.00% 2.48% 0.38% 0.38% 0.57% 1.57%	£	36 68%	35 78%	42 31%	36.88%	25 57%	23.30%	25 10%
W	i							
Number of Shudent	w							
Number of Students 126 228 260 282 280 103 255 Number Passed 83 358 13 138 156 67 255 Number Passed 35 79 11 156 67 24 68 Number of Students 79 13 156 73 155 Number of Wildmann 70 70 1 1 4 Number of Wildmann 77 73 73 73 74 74 74 74	NG							
Number Passed 3							,	
Number Paise 18	Number of Students	126	218	26	282	262	103	255
Number of Numb								
Number of reformation				11		67		
Number of WithStreams 7 32 2 33 32 5 33					7	1	1	4
Grode Tell 2014 Spring 2015 Summer 2015 Fall 2015 Spring 2016 Summer 2016 Fall 2015 Spring 2016 Summer 2016 Fall 2016		7	32	2	33	28	5	31
A 62 60 6 63 71 37 84 8 8 12 22 2 256 44 12 36 6		Eall 2014	Spring 2015	Summer 2015	Eall 2015	Spring 2016	Summer 2016	
8 32 22 2 256 41 12 36 C 35 17 4 36 40 17 21 D 12 9 1 13 14 7 15 F 95 78 11 104 67 24 64 i 0 0 0 0 7 1 1 4	Δ							
C 35 17 4 36 40 17 21 D 12 9 1 13 14 7 15 F 95 78 11 104 67 24 64 I 0 0 0 7 1 1 1	В.							
D 12 9 1 13 14 7 15 F 95 78 11 104 67 24 64 I 0 0 0 0 7 1 1 4	-							
F 95 78 11 104 67 24 64 I 0 0 0 7 1 1 4				1				
1 0 0 0 7 1 1 4				- 11				
					104		24	04
					,	20	1	
MG 0 0 1 0 0	w							

1.57%



	Fall 2014	Spring 2015	Fall 2015	Spring 2016
Crownpoint	1068	903	860	809
Chinle	667	523	506	381
Teec	39	51	37	33
Distance Education	260	218	282	262
Teacl	2024	1000	1.000	4.405

Source: From Dr. Agbaraji's Office Board Spring 2016

